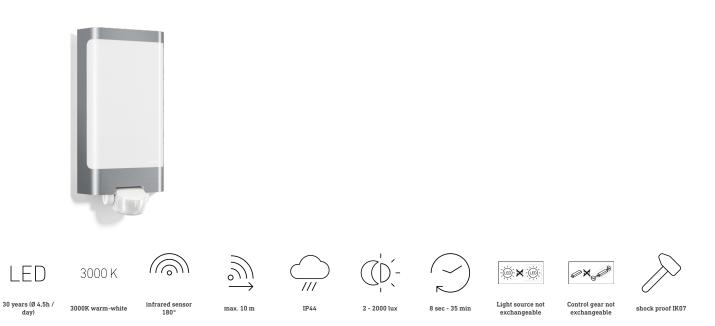
Sensor-switched LED outdoor light



Stainless steel EAN 4007841 010461 Article number 010461





Function description

Outdoor light in a vertical design. Slimline, rectangular L 240 S sensor-switched outdoor light in a vertical design. Elegant ambient lighting for entrances. Modern STEINEL LED technology with a light output of 946 lm at a power consumption of 9,3 W. Swivelling precision IR sensor with a 180° angle of coverage and 10 m reach.

Technical specifications

Dimensions (L x W x H)	81 x 165 x 305 mm	Electronic scalability	No
With lamp	Yes, STEINEL LED system	Mechanical scalability	No
Manufacturer's Warranty	3 years	Reach, radial	r = 3 m (14 m ²)
Settings via	Potentiometers	Reach, tangential	r = 10 m (157 m²)
With remote control	No	Photo-cell controller	Yes
Version	Stainless steel	Cover material	sticker
PU1, EAN	4007841010461	Luminous flux total product	946 lm
Application, place	Outdoors	Measured luminos flux (360°)	946 lm
Application, room	outdoors, front door, all round the	Total product efficiency	101 lm/W
	building, terrace / balcony, courtyard & driveway	Colour temperature	3000 K
Colour	Anthracite	Colour variation LED	SDCM3
Installation site	wall	Lamp	LED cannot be replaced
Impact resistance	IK07	LED life expectancy (max. °C)	60000 h
IP-rating	IP44	Service life LED L70B50 (25°)	> 60000 h
Protection class		Base	without
Ambient temperature	-20 – 50 °C	LED cooling system	Passive Thermo Control
Cover material	Plastic, opal	Soft light start	No

https://www.steinel.de

Subject to technical modifications

12.2022 Page 1 from 3

Sensor-switched LED outdoor light

L 240 S

Stainless steel EAN 4007841 010461 Article number 010461



Technical specifications

Mains power supply	220 – 240 V / 50 – 60 Hz
Output	9,3 W
Average rated life expectancy of power supply unit at 25°C	> 60000 h
Mounting height max.	3,00 m
Slave modeselectable	No
Sneak-by guard	Yes
Capability of masking out individual segments	Yes

Twilight setting	2 – 2000 lx
Time setting	8 s – 35 Min.
Basic light level function	No
Interconnection	No
Colour Rendering Index CRI	= 82
Optimum mounting height	2 m

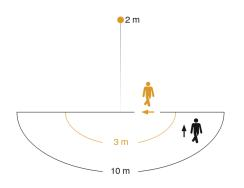
Sensor-switched LED outdoor light

L 240 S

Stainless steel EAN 4007841 010461 Article number 010461

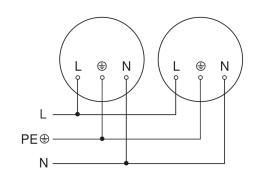


Detection Zone



Mögliche Montagehöhe: 1,80 m – 3,00 m Orange: radial Schwarz: tangential

Circuit diagram



Dimension Drawing

